

# Centers for Disease Control and Prevention Epidemiology Program Office Case Studies in Applied Epidemiology No. 871-703

# Screening for Antibody to the Human Immunodeficiency Virus

**Student's Guide** 

<u>_earning Objectives</u> After completing this case study, the participant should be able to:					
☐ Define and perform calculations of sensitivity, specificity, predictive-value positive, and predictive-value negative;					
☐ Describe the relationship between prevalence and predictive value;					
☐ Discuss the trade-offs between sensitivity and specificity;					
☐ List the principles of a good screening program.					
This case study was developed in 1987 by Lyle Peterson, Guthrie Birkhead, and Richard					



Dicker.



#### **PART I**

In December 1982, a report in the MMWR described three persons who had developed acquired immunodeficiency syndrome (AIDS) but who had neither of the previously known risk factors for the disease: homosexual/bisexual activity with numerous partners and intravenous drug use. These three persons had previously received whole-blood transfusions. By 1983, widespread recognition of the problem of transfusion-related AIDS led to controversial recommendations that persons in known high-risk groups voluntarily defer from donating blood. In June 1984, after the discovery of the human immunodeficiency virus (HIV), five companies were licensed to produce enzyme-linked immunosorbent assay (EIA, then called ELISA) test kits for detecting HIV antibody. A Food and Drug Administration (FDA) spokesman stated that, "...getting this test out to the blood banks is our No. 1 priority...." Blood bank directors were anxiously waiting to start screening blood with the new test until March 2, 1985, the date the first test kit was approved by the FDA.

In the pre-licensure evaluation, sensitivity and specificity of the test kits were estimated using blood samples from four groups: those with AIDS by CDC criteria, those with other

symptoms and signs of HIV infection, those with various autoimmune disorders and neoplastic diseases that could give a false-positive test result, and presumably healthy blood and plasma donors.

Numerous complex issues were discussed even before licensure. Among them were understanding the magnitude of the problem of false-positive test results, and determining whether test-positive blood donors should be notified.

It is now March 2, 1985. The first HIV antibody test kits will arrive in blood banks in the state in a few hours. Meeting with State Epidemiologist to discuss the appropriate use of this test are the Commissioner of Health, the medical director of the regional blood bank, and the chief of the State Drug Abuse Commission.

To help in the discussions, the State Epidemiologist turns to pre-licensure information regarding the sensitivity and specificity of test kit A. The information indicates that the sensitivity of test kit A is 95.0% (0.95) and the specificity is 98.0% (0.98). These and related measures are reviewed below.

#### NOTES ON SENSITIVITY AND SPECIFICITY

#### Actual antibody status Total Test result Present Absent Positive True positive (A) False positive (B) All positive tests (A+B) Negative False negative (C) True negative (D) All negative tests (C+D) Total All with antibody All without antibody Total (A+B+C+D) (A+C) (B+D)

<u>Sensitivity</u> - the probability that the test result will be positive when administered to persons who actually have the antibody.

= true positives / all with antibody Algebraically, sensitivity = A / (A+C)

<u>Specificity</u> - the probability that the test result will be negative when administered to persons who are actually without the antibody.

= true negatives / all without antibody Algebraically, specificity = D / (B+D). <u>Predictive-value positive</u> (PVP) - the probability that a person with a positive screening test result actually has the antibody.

= true positives / all with positive test Algebraically, PVP = A / (A+B).

<u>Predictive-value negative</u> (PVN) - the probability that a person with a negative screening test result actually does not have the antibody.

= true negatives / all with negative test Algebraically, PVN = D / (C+D).

Question 1:	With this information, by constructing a 2-by-2 table, calculate the predictive-value positive and predictive-value negative of the EIA in a hypothetical population of 1,000,000 blood donors. Using a separate 2-by-2 table, calculate PVP and PVN for a population of 1,000 drug users. Assume that the actual prevalence of HIV antibody among blood donors is 0.04% (0.0004) and that of intravenous drug users is 10.0%				
	(0.10).				

The blood bank director wants assistance in evaluating the EIA as a test for screening donor blood in the state. In particular, she is concerned about the possibility that some

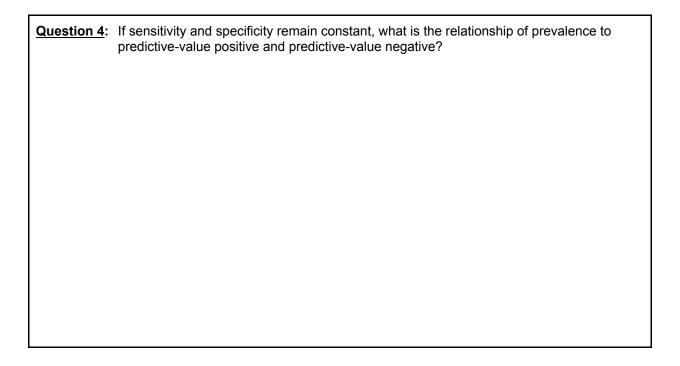
antibody-positive units will be missed by the test, and she wonders about false-positive test results since she is under pressure to develop a notification procedure for EIA-positive donors.

**Question 2**: Do you think that the EIA is a good screening test for the blood bank? What would you recommend to the blood bank director about notification of EIA-positive blood donors?

The chief of the State Drug Abuse Commission has noticed a dramatic increase in AIDS among clients in his intravenous-drug-abuse treatment programs. For planning purposes, he wants to do a voluntary HIV antibody seroprevalence

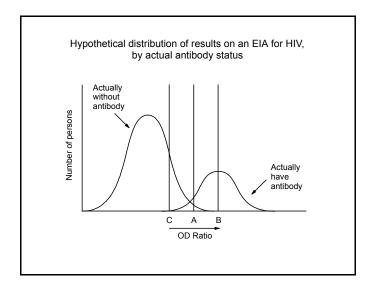
survey of intravenous-drug-abuse clients and would like to assess the feasibility of using the test results as part of behavior-modification counseling.

**Question 3**: Do you think that the EIA performs well enough to justify informing test-positive clients in the drug abuse clinics that they are positive for HIV?



EIA results are recorded as optical-density (OD) ratios. The OD ratio is the ratio of absorbance of the tested sample to the absorbance of a control sample. The greater the OD ratio, the more "positive" is the test result. The EIA, as

with most other screening tests, is not perfect; there is some overlap of optical-density ratios of samples that are actually antibody positive and those that are actually antibody negative. This is illustrated in the following figure.



Establishing the cutoff value to define a positive test result from a negative one is somewhat arbitrary. Suppose that the test manufacturer

intially considered that optical density ratios greater than "A" on the above figure would be called positive.

Question 5: In terms of sensitivity and specificity, what happens if you raise the cutoff from "A" to "B"?

**Question 6**: In terms of sensitivity and specificity, what happens if you lower the cutoff from "A" to "C"?

**Question 7:** From what you know now, what is the relationship between sensitivity and specificity of a screening test.

**Question 8**: Where might the blood bank director and the head of drug treatment want the cutoff point to be for each program? Who would probably want a lower cutoff value?

#### **PART II**

The blood bank director is concerned that, because of the low predictive-value positive of the EIA in the blood donor population, the blood bank personnel cannot properly inform those who are EIA positive of their actual antibody status. For this reason, he wishes to evaluate the Western blot test as a confirmatory test for HIV antibody.

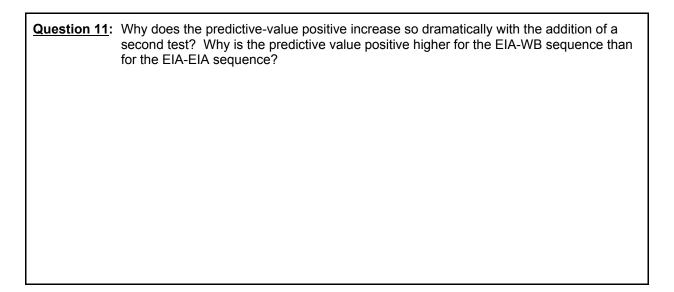
The Western blot test identifies antibodies to specific proteins associated with the human immunodeficiency virus. The Western blot is the most widely used secondary test to detect HIV antibody because its specificity exceeds 99.99%; however, it is not used as a primary screening test because it is expensive and technically difficult to perform. Its sensitivity is

thought to be lower than that of the EIA. Because the Western blot test is not yet generally available, the blood bank director is wondering whether the initial EIA-positive results can be confirmed by repeating the EIA and by considering persons to have the antibody only if results of both tests are positive.

The State Epidemiologist suggests that they compare the performance of the repeat EIA and the Western blot as confirmatory tests. To do this, they will use the earlier hypothetical sample of 1,000,000 blood donors. They assume that serum specimens that are initially positive by EIA are then split into two portions; a repeat EIA is performed on one portion and a Western blot on the other portion.

**Question 9**: What is the actual antibody prevalence in the population of persons whose blood samples will undergo a second test?


Question 10: Calculate the predictive-value positive of the two sequences of tests: EIA-EIA and EIA-Western blot. Assume that the sensitivity and specificity of the EIA are 95.0% and 98.0%, respectively. Assume that the sensitivity and specificity of the Western blot are 80.0% and 99.99%, respectively. Also assume that the tests are independent, even though they may not be (e.g., those with cross-reactive proteins are likely to cross-react each time).



It is now July 1987 and the Governor has asked the State Epidemiologist to evaluate a proposed premarital HIV-antibody-screening program. A bill to establish the program is to be presented to the state legislature tomorrow. An estimated 60,000 people will get married in the state in the next year. The proposed legislation requires that each prospective bride and groom submit a blood sample for EIA testing. Samples that test

positive by EIA will undergo confirmatory Western blot testing.

The legislation describes the goal of the screening program to be to decrease inadvertent perinatal or sexual HIV transmission by determining who among those to be married are probably infected with the virus.



The following two tables show the results of the testing, assuming that persons getting married have the same actual HIV antibody prevalence as blood donors (0.04%). In 1987, the sensitivity and specificity of the improved EIA

Test Kit A available at the time were 97.0% and 99.8%, respectively. The Western blot sensitivity and specificity were 95.0% and 99.99%, respectively.


Actual antibody status							
<u>Initial EIA</u>	Present	Absent	Total				
Positive	23	120	143	(These 143 will undergo			
Negative	1	59,856	59,857	Western blot testing)			
Total	24	59,976	60,000				
Follow-up Western blot	Present	Absent	Total				
Positive	22	0	22				
Negative	1	120	121				
Total	23	120	143				

With sequential tests: Sensitivity of 92%

Specificity of 100%

Predictive-value positive of 100%

Question 13: Compute the cost of the screening program. Assume a cost of \$50.00 for every initial EIA test (\$10.00 lab fee and \$40.00 health-care-provider visit) and an additional \$100.00 for EIA-positive persons who will need additional testing. What is the cost of the screening program in the next year? What is the cost per identified antibody-positive person?



# THE NEW YORK TIMES NATIONAL SUNDAY, JUNE 25, 1989 Illinois Legislature Repeals Requirement for Prenuptial AIDS Tests

#### **By ISABEL WILKERSON**

Special to The New York Times

SPRINGFIELD, ILL., June 23 - At the urging of health officials and AIDS specialists, the Illinois Legislature repealed Friday night the only law in the country requiring prenuptial testing for the AIDS virus.

Rhehomesum new laces des Greenthames declined comment on whether he will sign it, although pressure on him to do so is intense, including that of his State Health Director, Dr. Bernard Turnock.

A similar testing law in Louisiana was repealed last year, six months after it took effect.

advartade and interest and inte

Remarks 885 by breaming libristion of both the Illinois Department of Public Health and AIDS policy experts.

They said it was an inefficient and expensive way to identify carriers of the virus and diverted already scarce resources from those most at risk.

#### 44 Positive Out of 221,000

asims other their instear high clients with the human immunodeficiency virus which cases AIDS, have turned up few cases of the disease. Of the 221,000 people who took marriage vows in Illinois since the law took effect, 44 were infected with the HIV virus, tests indicated, and health officials suspect that nearly a dozen of those results may be false. Since the testing was confidential, health officials do not know the outcome of these cases.

The tests have also state to get married and undetermined numbers of others to put off marriage altogether, health officials said.

Marriages in Illinois fell by nearly a quarter from 99,212 in 1987 to 77,729

#### in 1988, salthough the anumber 1988 up

lAIDS specialists hailed the speel a 'we-told-you-so' situation," said Andrew Deppe, a spokesman for the AIDS Foundation of Chicago. "Illinois has become a national laughingstock. We've had to spend our energy putting out brush fires instead of working on prevention."

But Penny Pullen, a Republican State Representative from suburban Cook County, who sponsored the prenuptial AIDS testing bill, said repeal of the law would hurt the state's efforts to curb the spread of the virus, "This is a major mistake," Ms.Pullen said. "This will send an unfortunate message to the people of Illinois and the rest of the nation that AIDS is not as serious an epidemic as it was two years ago. And that message is a lie."

#### Fewer Than Predicted

She pointed to an increase in the number of positive test results in the first half of this year as evidence that the law was working. So far this year, the tests have indicated 18 cases of the AIDS virus among 66,500 newly betrothed people, as against 8 cases among 59,000 people in the same period last year, the Illinois Department of Public Health said.

suit that enter of ithe theat increase; then tagency had found far fewer case in the 18 months of mandatory testing than the 120 cases it originally predicted would be found each year.

The agency also found that the rate of infection among engaged couple's was comparable to those of other low-risks groups. Engaged couples in Illinois and blood donors, both groups considered at very low risk, have rates of infection of about 2 per 10.000.

is The overall rate among these couplest in this country." said Tom Schafer, a spokesman for the Illinois Department of Public Health.

While even critics say the law has been useful in raising awareness of the AIDS epidemic, state health officials said it was an expensive way to detect carriers of the virus. The test costs each person from \$30 to \$125, depending on whether testing is done in clinics or in a doctor's office and whether follow-up testing is required. The total cost for Illinois couples last year was \$5.4 million, or about \$209,00 for each case of HIV infection detected.

### Appendix 1

The following 10 principles of successful mass screening programs were proposed by Wilson and Jungner of the World Health Organization in 1968:

- 1. The condition being sought is an important health problem for the individual and the community.
- 2. There is an acceptable form of treatment for patients with recognizable disease.
- 3. The natural history of the condition, including its development from latent to declared disease, is adequately understood;
- 4. There is a recognizable latent or early symptomatic stage.
- 5. There is a suitable screening test or examination for detecting the disease at the latent or early symptomatic stage, and this test is acceptable to the population.
- 6. The facilities required for diagnosis and treatment of patients revealed by the screening program are available.
- 7. There is an agreed policy on whom to treat as patients.
- 8. Treatment at the pre-symptomatic, borderline stage of a disease favorably influences its course and prognosis.
- 9. The cost of the screening program (which would include the cost of diagnosis and treatment) is economically balanced in relation to possible expenditure on medical care as a whole.
- 10. Case-finding is a continuing process, not a "once and for all" project.

## **References - Screening for HIV**

- Check WA. Preventing AIDS transmission: should blood donors be screened? JAMA 1983; 249:567-70.
- 2. Goldsmith MF. HTLV-III testing of donor blood imminent; complex issues remain. *JAMA* 1985; 253:173-81.
- 3. Marwick C. Use of AIDS antibody test may provide more answers. JAMA 1985; 253:1694-9.
- 4. Sivak SL, Wormser GP. Predictive value of a screening test for antibodies to HTLV-III. *Am J Clin Pathol* 1986; 85:700-3.
- 5. Ward JW, Grindon AJ, Feorino PM, Schable C, Parvin M, Allen JR. Laboratory and epidemiologic evaluation of an enzyme immunoassay for antibodies to HTLV-III. *JAMA* 1986; 256:357-61.
- 6. Cleary PD, Barry MJ, Mayer KH, et al. Compulsory premarital screening for the human immunodeficiency virus: technical and public health considerations. *JAMA* 1987;258:1757-62.
- 7. Schwartz JS, Dans PE, Kinosian BP. Human immunodeficiency virus test evaluation, performance, and use: proposals to make good tests better. *JAMA* 1988;259:2574-9.
- 8. Turnock BJ, Kelly CJ. Mandatory premarital testing for human immunodeficiency virus: the Illinois experience. *JAMA* 1989;261:3415-8.
- Peterson LR, White CR, and the Premarital Screening Study Group. Premarital screening for antibodies to human immunodeficiency virus in the United States. Am J Public Health 1990;80:1087-1090.
- 9. McKilip J. The effect of mandatory premarital HIV testing on marriage: the case of Illinois. *Am J Public Health* 1991;81:650-3.
- 11. Albritton WL, Vittinghoff E, Padian NS. Human immunodeficiency virus testing for patient-based and population-based diagnosis. *J Infect Dis* 1996:174(Suppl 2):S176-81.
- 12. Quinn TC. Acute primary HIV infection. JAMA 1997;278:58-62.

#### SUMMARY OF SCREENING TEST MEASURES

	Condition Truly Present	Condition Truly Absent	_
Test positive	True Positive	False Positive	Total Testing Positive
Test negative	False Negative	True Negative	Total Testing Negative
Total	True Prevalence	1 - Prevalence	Size of Population

Sensitivity = 
$$Prob(T+|D+) = \frac{TP}{TP + FN}$$

Specificity = 
$$Prob(T-|D-) = \frac{TN}{TN + FP}$$

Predictive value positive = 
$$Prob(D+|T+) = \frac{TP}{TP + FP}$$

redictive value negative = 
$$Prob(D-|T-) = \frac{TN}{TN + FI}$$

Bayes Theorem Formulas for PVP and PVN:

$$PVP = \frac{(Sensitivity)(Prevalence)}{(Sensitivity)(Prevalence) + (1 - Specificity)(1 - Prevalence)}$$

$$1-PVN = \frac{(1-Sensitivity)(Prevalence)}{(1-Sensitivity)(Prevalence) + (Specificity)(1-Prevalence)}$$